


We design award winning libraries for public, academic, corporate and specialist environments.

We strive to make every library an attractive and valuable experience for both individuals and communities.

WE ARE LIBRARY PEOPLE®







LIBRARY PEOPLE

- 6 We are passionate about library design
- 8 The world is our playground
- 10 Process
- 14 Sustainability
- 98 Photo credit
- 99 Contact us

LIBRARIES

- 16 Calgary Central Library, Canada
- 22 Stormen Library, Norway
- 26 Mölndals Library, Sweden
- 30 École des Ponts ParisTech, France
- 38 Kevin Street Library, Ireland
- 42 Den Helder School 7 Library, Netherlands
- 48 Dokkl, Aarhus Central Library, Denmark
- 56 Longyearbyen Library, Norway
- 60 Lubbeek Library, Belgium
- 64 Luxembourg Learning Centre, Luxembourg
- 72 Darmstadt University and State Library, Germany
- 76 Kressbronn Library, Germany
- 82 François Villon Library, France
- 86 Alexis de Tocqueville Library, France
- 92 Herning Library, Denmark
- 96 Bornem Library, Belgium

ZONES/THEMES

- 32 Lighting
- 40 Rooms within the room
- 46 Entrance
- 52 Presentation
- 58 Newspapers & magazines
- 70 Study & learning
- 78 The third place
 - adding value to communities
- 90 Children
- 94 Youth

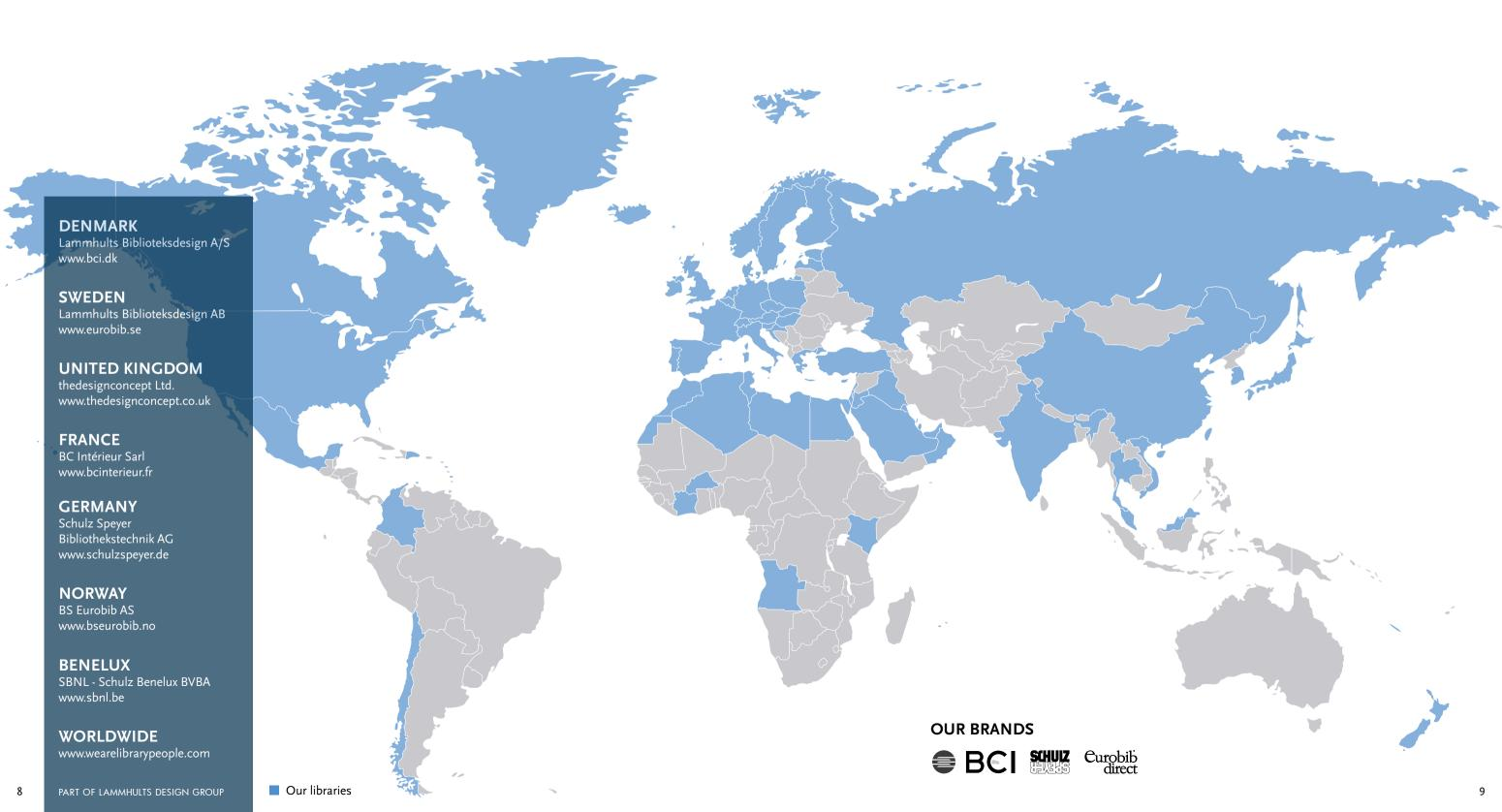
PRODUCTS

- 18 60/30 Classic shelving
- 20 Uniflex shelving
- 4 Lingo shelving
- 28 Inform Round, 60/30 Classic Round and Lingo Round shelving
- 34 Functions for 60/30 Classic and Lingo shelving
- 36 Functions for Uniflex shelving
- 44 Counters
- 50 Book trolleys
- 4 Presentation
- 62 Browsers
- 66 Workspaces
- 68 Chairs
- 74 Seating area
- 80 Lounge
- 84 Acoustics
- 88 Children



THE WORLD IS OUR PLAYGROUND

Our roots and our heritage are Scandinavian; our work is worldwide. We have designed libraries since 1929 and are proud to call ourselves "Library People".



PROCESS

Boiration

2 Briefing

3062.61

With strong project management skills in place, we can handle projects of all sizes. We add the final touch to existing installations or create complete interior design for new super libraries and community hubs.

Boje Estermann Designer

5 Execution

4 Present

40/10W-UP

PROCESS

Our process follows a certain outline, adapted to the project in question. Through the six stages of our design process, we aim to design and deliver the best libraries in the world – always.

Inspiration

Libraries are our passion and we would love to inspire you, challenge your thinking, share our knowledge and explore possibilities with you. Start your journey by finding trends and inspiration through our website, newsletters, customer cases, testimonials and in our social media channels.

Briefing To provide you with service and a solution that meet your demands and

exceed your expectations we will need to genuinely understand the behavior of your library users and the wider social and economic context of the project. Through close interaction we set the scope for the interior design, allowing creativity to flow and ideas to flourish.

Design

During the design stage, ideas are formalized and turned into space plans, themes, furniture and finally into price offers. Our communication with you remains important to continuously test ideas and verify direction.





furniture, materials and colours, which is an interpretation of your brief, always with the aim to meet and exceed your expectations.

Execution

As soon as the design solution is agreed upon, we will organize the manufacturing, delivery and installation of the project. The way we see it, strong and reliable execution is essential to ensure a successful outcome.

Follow-up
After your library installation is finalized, we hope to continue our relationship. The best libraries are the ones that constantly evolve in form and function, in order to influence society for the common good. We would love to be a part of your continuous journey.






Our main objectives for sustainability







- We will ensure that our values and social and environmental principles are recognised and deeply rooted in our day-to-day operations.
- We will ensure that we have a socially and environmentally sound and responsible supply chain.
- We will increase the share of sustainable wood raw materials in our products and support sustainable forestry.
- We will reduce the environmental impact of our products and services



We want to influence the furniture and interior sector to take environmental and social responsibility. By being a good employer, a responsible regional actor, and by offering a more sustainable alternative for our customers, we contribute to the United Nations Sustainable Development Goals.

> Mikael Stigaard Kjeldsen CEO



Since 2014 we, as part of Lammhults Design Group, have been committed to the UN Global Compact corporate responsibility initiative and its principles in the areas of human rights, labour, the environment and anti-corruption.









60/30 Classic Shelving with glass end panels



60/30 Classic Shelving
with London wooden end panels and end panel bay



60/30 Classic Shelving with wooden slat wall end panels



60/30 Classic Shelving with London wooden end panels



60/30 Classic Shelving with London steel end panels



60/30 Classic Shelving with wooden end panels and built-in screen





Uniflex Shelving with perforated steel end panels



Uniflex Shelving with acrylic end panels



Uniflex Shelving with wooden end panels



Uniflex Shelving with glass end panels



Uniflex Shelving with wooden end panels



Uniflex Shelving with wooden end panel and end panel bay







Lingo Shelving with wooden end panels



Lingo Shelving
with wooden end panel



Lingo Shelving with wooden slat wall end panels



Lingo Shelving
with wooden end panel and end panel bay



Lingo Shelving with wooden end panel



Lingo Shelving with wooden end panels







Inform Round Shelving with wooden end panels




60/30 Classic Round Shelving with London wooden end panels



Lingo Round Shelving with wooden end panels






LIGHTING

Lighting is essential when creating the right atmosphere and a good working environment. Customized lighting solutions can emphasize zones or functions within the library. Regardless of style, size or location, lighting design will play an important role in the overall library experience.











60/30 Classic Shelving

with wooden London end panels and top shelf, sloping shelves, pull-out browsers and shelf with dividers



60/30 Classic Shelving

with wooden end panels, sloping shelves, shelves, pull-out shelf, cabinets with sliding doors and sign for end panel



Lingo Shelving

with wooden end panels, glass sliding doors, shelves and reverse tilted shelves



Lingo Shelving

with wooden end panels, shelves and glass dividers





Uniflex Shelving

with wooden end panels, wooden top shelves, sloping steel shelves, pull-out browsers and steel shelves



Uniflex Shelving

with perforarated steel end panels, steel shelves, Uniboxes and acrylic signs



Uniflex Shelving

with perforarated steel end panels, steel shelves, Uniboxes and hanging steel displays











ROOMS WITHIN THE ROOM

Create intimate spaces within an open plan environment. Smaller zones are suitable for both individual use and group work, offering privacy and silence and encouraging studies and learning without disruption. Gaming zones have become natural and appreciated elements in the library setting. By reducing noise travel and with limiting light, they allow library visitors to enter into virtual worlds as well as literary ones.











Inform Rectangular Counter



Inform Curved Counter



Inform Rectangular and Triangular Corner Counter

ENTRANCE

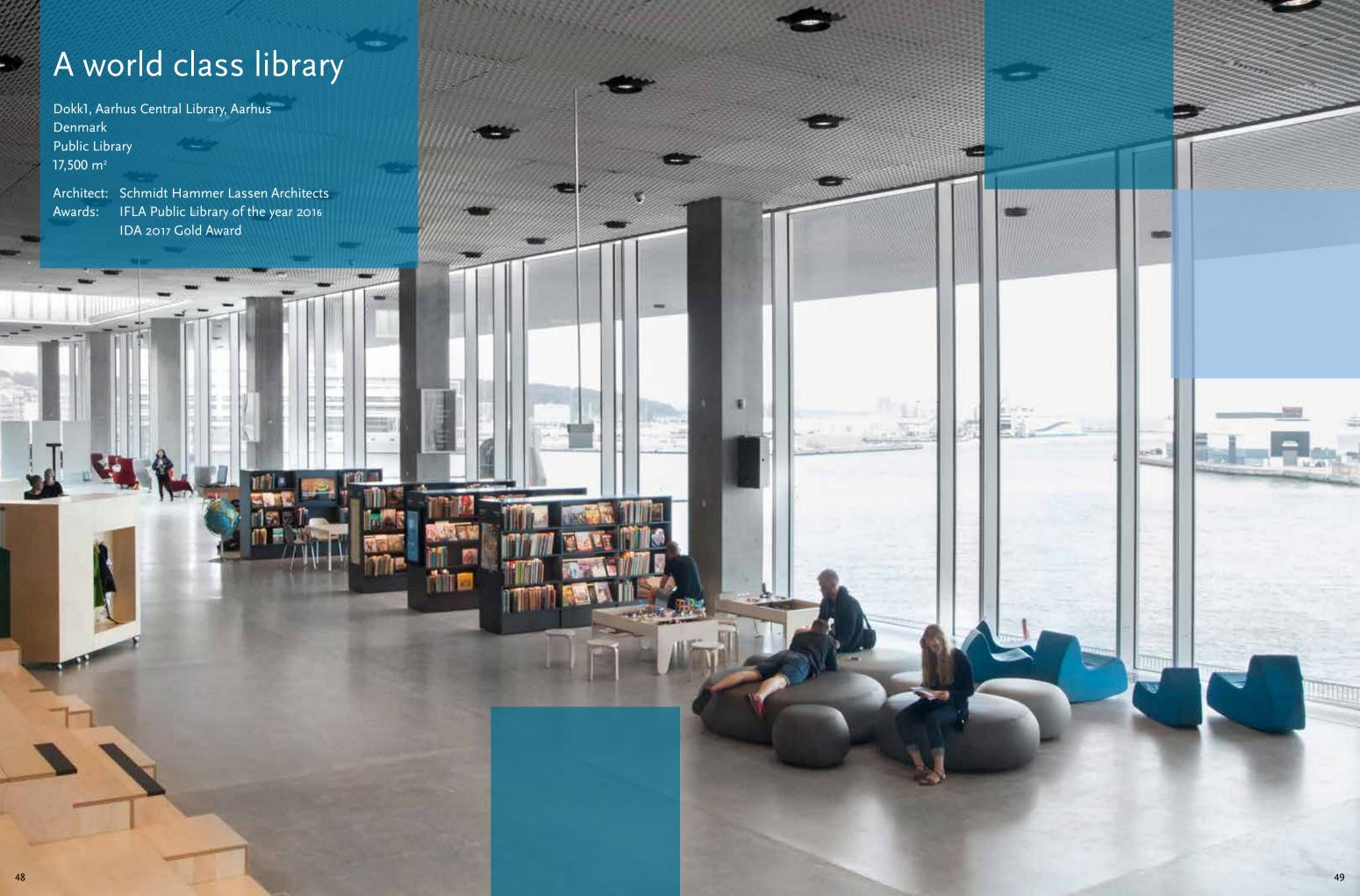
The entrance area is a visitor's first encounter with the library, and it should excite the user on entry. It is important to make it a welcoming, attractive and informative area that entices people to explore beyond.

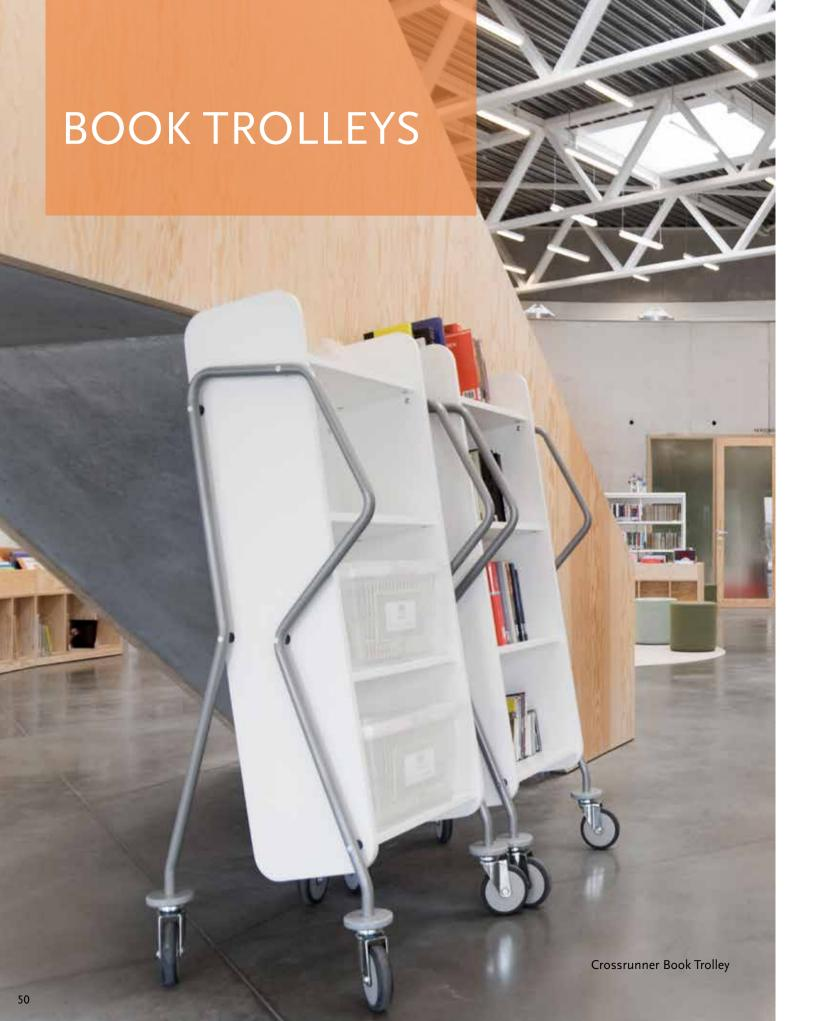














Ørestad Book Trolley



Gotland Book Trolley





Öland Book Trolley



Classic Line Book Trolley







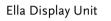


PRESENTATION

Face-on display of bestsellers or current topics inspire and tempt visitors to broaden their horizons. The use of attractive display furniture is key to displaying the books for easy browsing by the user.









Labyrinth XL Tower



Showit



Maria Podium



Lingo Square





NEWSPAPERS & MAGAZINES

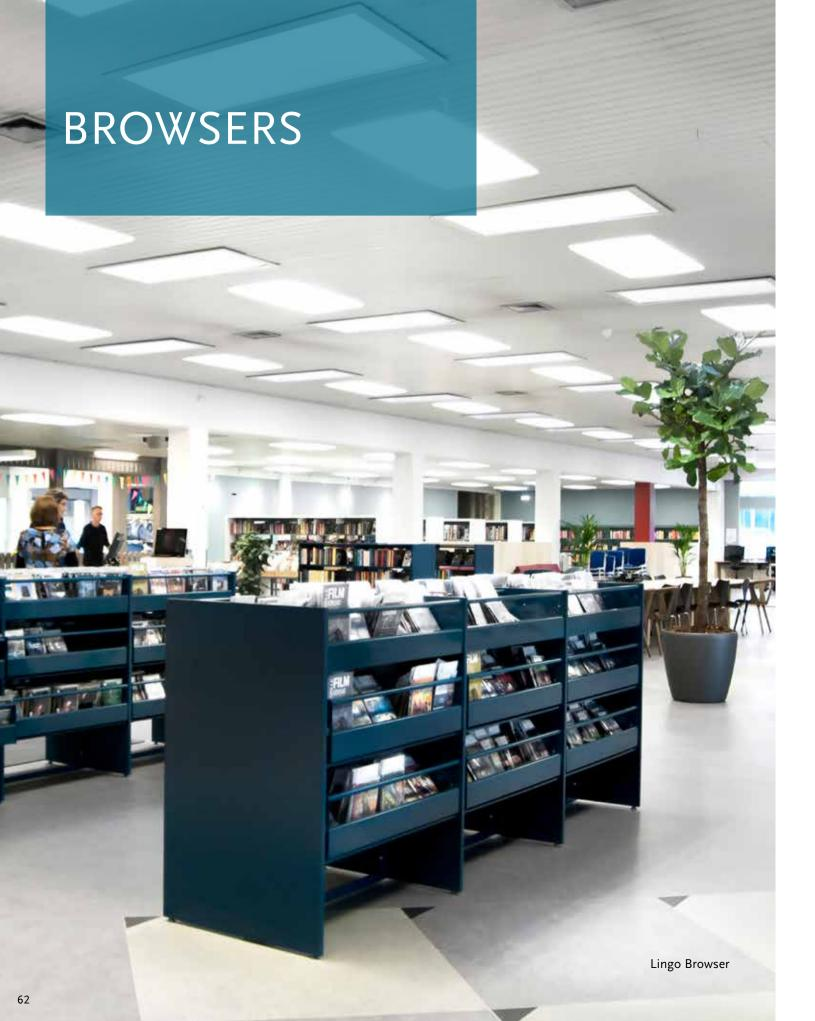
Design an inviting space for visitors to spend time reading their chosen literature. A place to both relax and concentrate. A library can be a place for everyone to find focus in the company of others.

















60/30 Classic Browser

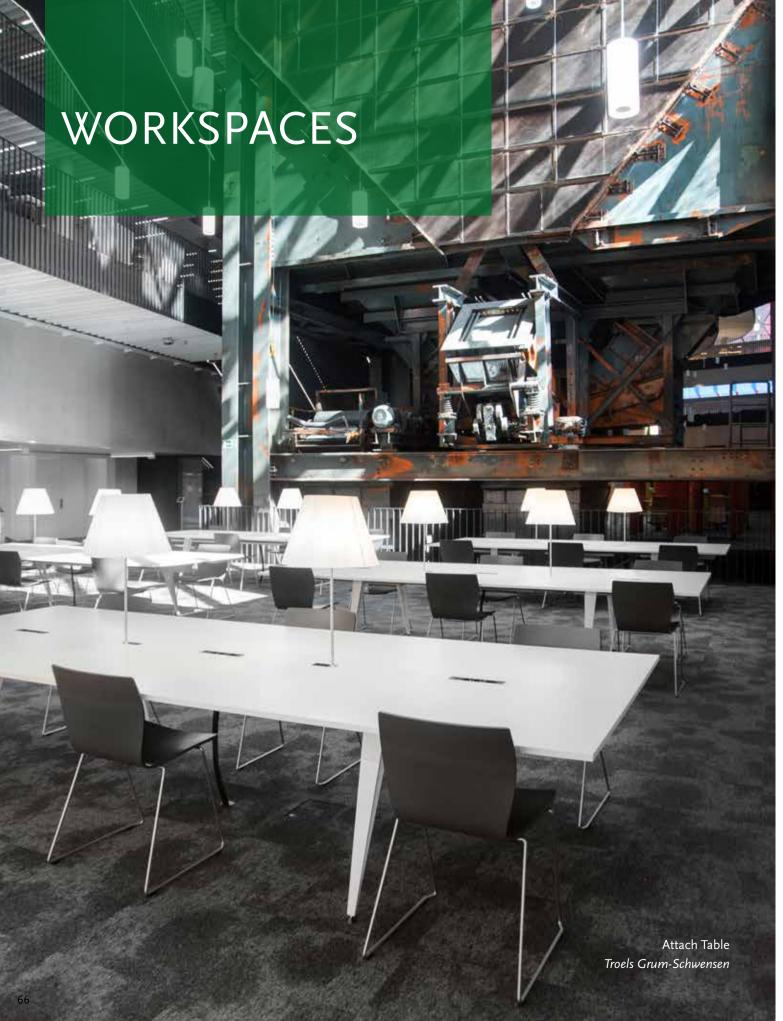


Sinus Browser



Discorama Browser









Senso Alkove Anderssen & Voll



Zen Pod Staffan Holm




Den.Honeycomb
Will Hudson



Alain Gilles







Palissade Ronan and Erwan Bouroullec



AAC 26 Hee Welling



My Chair Barstool Nicholai Wiig Hansen







Lottus Lievore Altherr Molina



City Øivind Iversen




To be able to offer total interior solutions that meet all the specific needs of every project, we complement our broad product offering with furniture via a well established network of furniture manufacturers. For our clients that means the range is huge and the possibilities endless. Therefore, what we show here is just a small selection to illustrate the variety.

Unni N. Iwanczuk Architect MAA








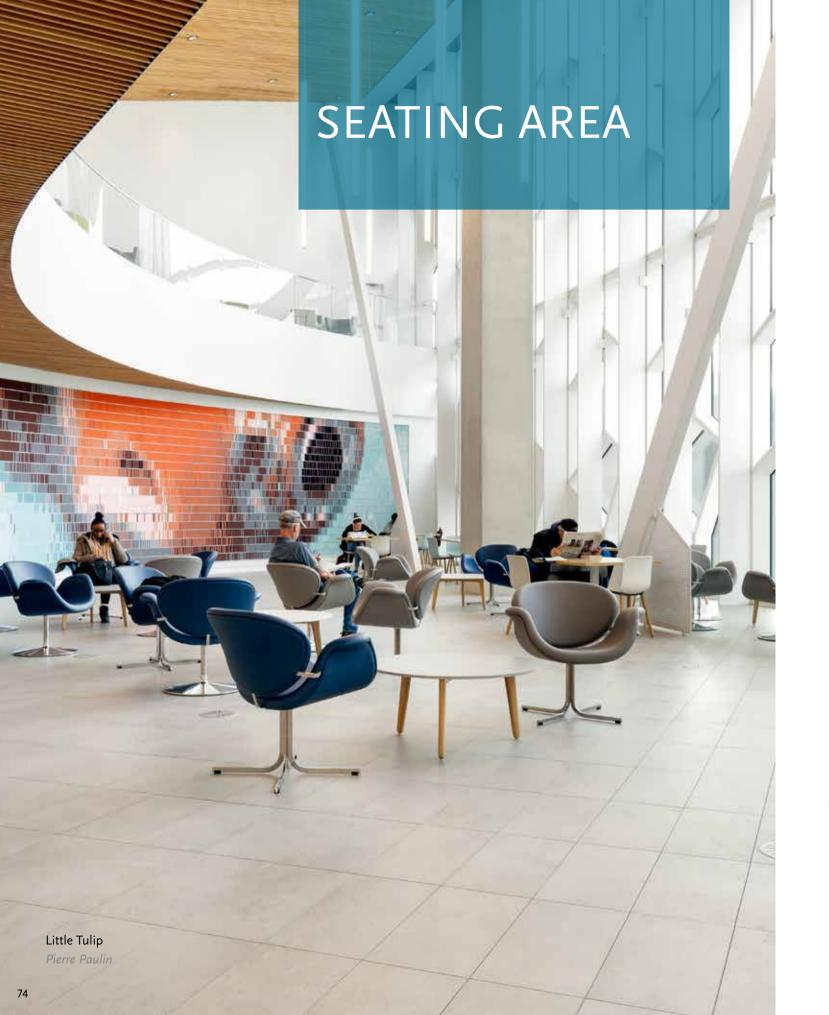


STUDY & LEARNING

Study and learning spaces – ranging from closed study cells and meeting rooms, to teaching areas and workplaces in the open library space – demonstrate the diverse needs of library visitors. Study zones are often complemented by social seating areas and cafés, as even the most disciplined student will eventually need a break or a cup of coffee.













K2 Busk+Hertzog



Pod PET Felt Privacy Chair Benjamin Hubert



Apollo Patrick Norguet



My Chair Lounge Nicholai Wiig Hansen



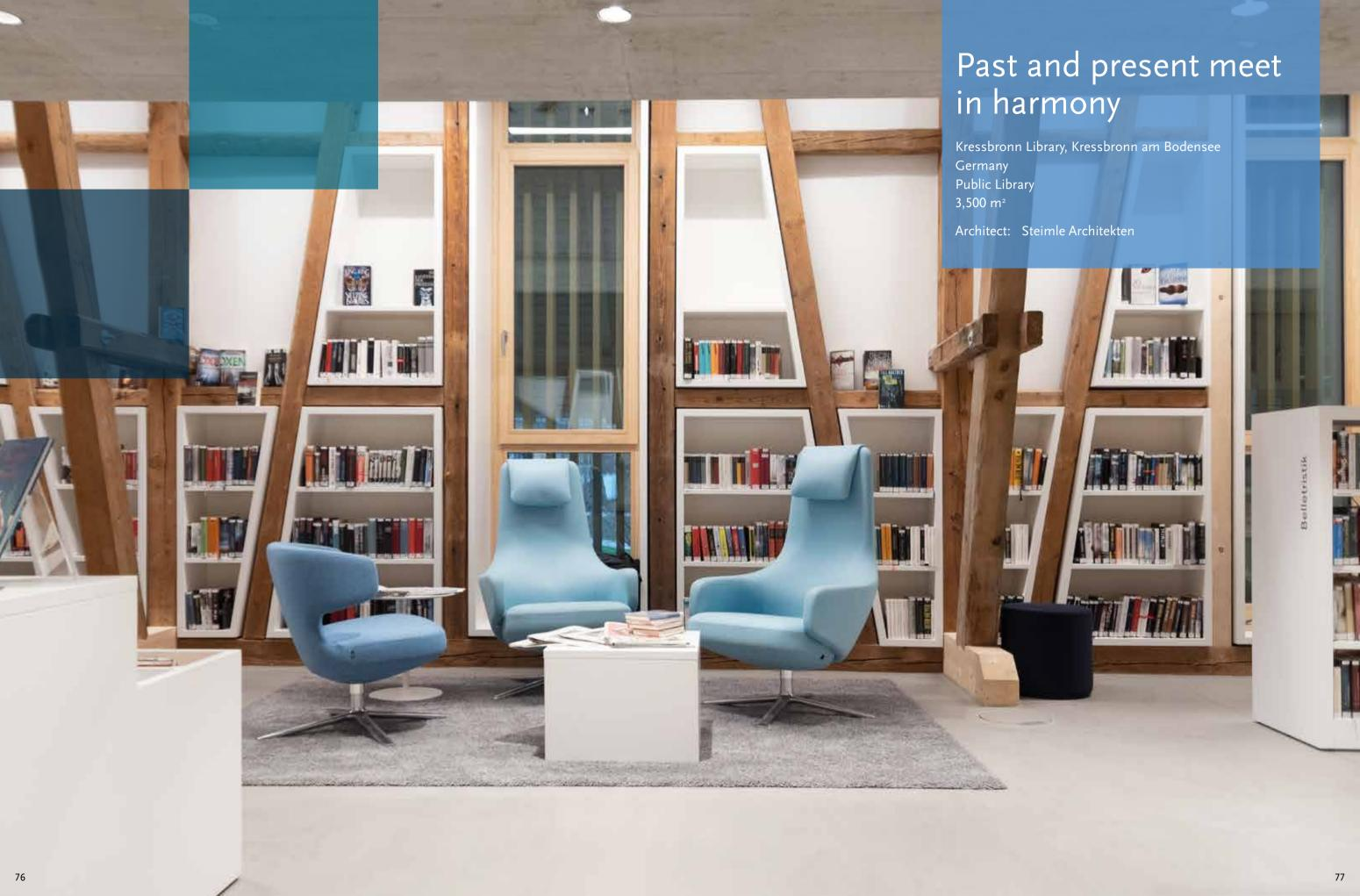
Ball Chair Eero Aarnio



Hyg Simon Legald




Havana Busk+Hertzog







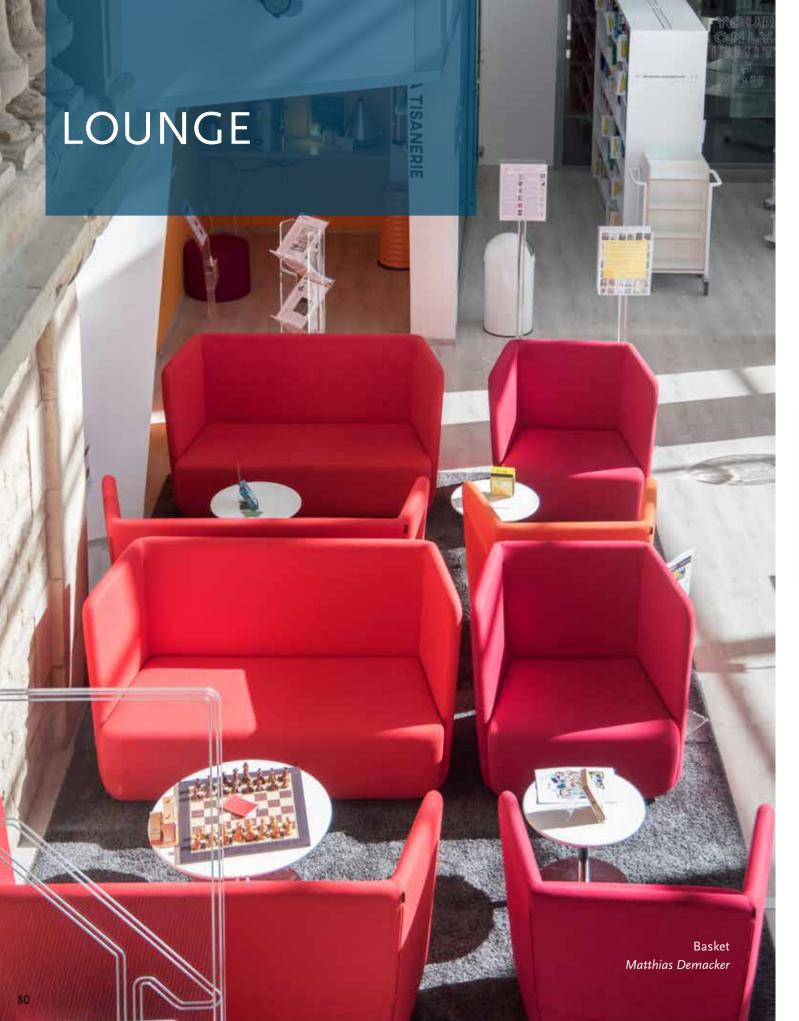


ADDING VALUE TO COMMUNITIES

A library is a social environment away from people's homes and their workplaces. It offers a neutral and accessible place, with room for conversation and social interaction. As such, it fits well into the typical definition of a third place. The third place has become a public social surrounding important for community building, democracy and civic engagement.










Common Naoto Fukasawa





Welle Verner Panton

hm63 Pebble Nigel Coates





Burin Patricia Urquiola



Senso Anderssen & Voll







Albero Quentin de Coster



BuzziCactus Sas Adriaenssens



Sinus Anton Björsing



Softline Floor


Abstracta



Alp Tim Alpen



Airleaf Stefan Borselius



Airflake Stefan Borselius







Elephant Chair Marc Venot

Bob Andreas Lund

Primary Solo Straight Back

Quinze & Milan





Livingstones
Studio smarin

Gumball Alberto Brogliato







Lottus Kids Lievore Alther Molina



Mushroom Junior
Pierre Paulin













CHILDREN

Playful zones with inspirational furniture encourage imagination, arouse curiosity and create an atmosphere where storytelling and imaginary play can be enjoyed by children and adults alike. A library that makes the smallest visitors feel at home contributes to the future of its community.







YOUTH

Older children need an inviting and engaging place to hang out, to be noisy and to interact with others, both in the real world and the digital world. Similarly, it should be a space that supports learning activities and the search for knowledge.





Go online and find our world of library interior design.

WE ARE LIBRARY PEOPLE®

Market Standards Concent Prince Library Concent Prin

- Subscribe to our newsletter
- Find our latest projects
- See our broad product range
- Contact our design teams

PHOTO CREDIT

Front page: Calgary Central Library

Klassen Photography: Front and back pages, 16, 24, 74

Ernst Furubotn: Page 22 Paddy Cahill: Page 38 Jan de Vries: Page 42 Eva Grøndal: Page 56 Ole Mortensen: Page 58 (TL)

Pål Hoff (Western Norway University of Applied Sciences, Kronstad Library): Pages 52-53 (B), 78 (B)

Mauro Lopez Photography: Page 40
Studio Erick Saillet: Pages 41 (MR), 41 (B), 54
Helge Eek: Pages 28, 33 (TR), 46 (TR), 71 (BR), 90 (M)
Four Design: Page 67 (TR)
Apollo by Artifort: Page 75 (M)
Nick Freeman 246Photography: Page 79 (MR)
Hervé Abbadie: Pages 82, 88, 94 (B)





 $M = middle, \ B = bottom, TL = top \ left, TR = top \ right, \ MR = middle \ right, \ BR = bottom \ right,$

DENMARK

Lammhults Biblioteksdesign A/S +45 76 78 26 11 bci@bci.dk www.bci.dk

SWEDEN

Lammhults Biblioteksdesign AB +46 46 31 18 00 eurobib@eurobib.se www.eurobib.se

UNITED KINGDOM

thedesignconcept Ltd. +44 (0)141 643 9690 info@thedesignconcept.co.uk www.thedesignconcept.co.uk

FRANCE

BC Intérieur Sarl +33 (0)1 64 68 06 06 bci@bcinterieur.com www.bcinterieur.fr

GERMANY

Schulz Speyer Bibliothekstechnik AG +49 (0)62 32-31 81- 0 sales@schulzspeyer.de www.schulzspeyer.de

NORWAY

BS Eurobib AS +47 22 08 98 10 kundeservice@bseurobib.no www.bseurobib.no

BENELUX

SBNL - Schulz Benelux BVBA +32 (0)16 623 340 info@sbnl.be www.sbnl.be

WORLDWIDE

www.wearelibrarypeople.com export@wearelibrarypeople.com

We do not assume liability for printing errors.

MJ Smets: All other photos





